

AH337

Features

- 4.2V to 28V DC Operation Voltage
- Temperature Compensation •
- Wide Operating Voltage Range
- Open Drain Pre-Driver .
- 25mA Maximum Sinking Output Current
- Lead Free Finish/RoHS Compliant for Lead Free .
- products (Note 1)
- Package: SIP-3L, SC59

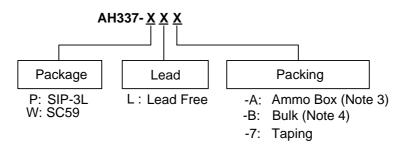
General Description

AH337 is a switched Hall-Effect IC that is for contactless switching applications. The device includes an on-chip Hall voltage generator for magnetic sensing, an amplifier that amplifies the Hall voltage, a Schmitt trigger to provide switching hysteresis for noise rejection, and an open-collector output. The band-gap regulator allows a wide operating voltage range. If a magnetic flux density larger than threshold Bop, DO is turned on (low). The output state is held until a magnetic flux density reversal falls below Brp causing DO to be turned off (high).

Applications

- VCD/DVD Loader, CD/DVD ROM
- Cover Detector
- Speed Measurement
- Home Appliances
- Home Safety

Ordering Information



Note: 1. RoHS revision 13.2.2003. Glass and High Temperature Solder Exemptions Applied, see EU Directive Annex Notes 5 and 7.

			Tube/Bulk		7" Tape and Reel		Ammo Box		
	Device	Package Code	Packaging (Note 2)	Quantity	Part Number Suffix	Quantity	Part Number Suffix	Quantity	Part Number Suffix
Pb	AH337-P	Р	SIP-3L	1000	-B	NA	NA	4000/Box	-A
(Pb)	AH337-W	W	SC59	NA	NA	3000/Tape & Reel	-7	NA	NA

Note:

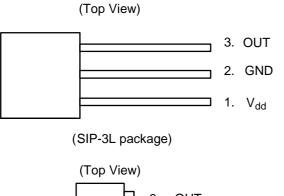
2. Pad layout as shown on Diodes Inc. suggested pad layout document AP02001, which can be found on our website at http://www.diodes.com/datasheets/ap02001.pdf. Ammo Box is for SIP-3 Spread Lead. 3.

4. Bulk is for SIP-3 Straight Lead.

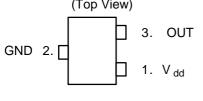


Pin Descriptions

Pin Assignments

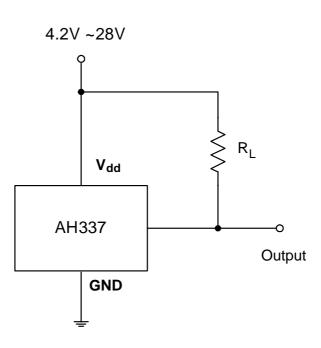


Name	P/I/O	Pin #	Description
V_{dd}	Р	1	Positive Power Supply
GND	Р	2	Ground
OUT	0	3	Output Pin



(SC59 package)

Typical Application Circuit

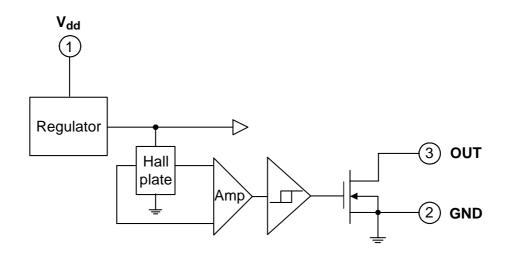




AH337

SINGLE PHASE HALL EFFECT SWITCH

Functional Block Diagrams



Absolute Maximum Ratings $(T_A = 25^{\circ}C)$

Characteristics	Symbol	Values	Unit		
Supply Voltage	V _{dd}	30	V		
Magnetic Flux Density		В	Unlimited		
Output OFF Voltage	V _{DS}	30	V		
Output "ON" Current Continuous		l _d	25	mA	
Operating Temperature Range		T _A	-40~+125	°C	
Storage Temperature Range	Ts	-65~+150	°C		
Maximum Junction Temperature	T _i	150	°C		
Package Power Dissipation	SIP-3L		550	mW	
rackage rower Dissipation	SC59	P _D	230	mW	

Electrical Characteristics $(T_A = + 25^{\circ}C, V_{dd} = 12V)$

Characteristic	Symbol	Test Conditions	Min	Тур	Max	Units
Supply Voltage	V _{dd}		4.2(Note 5)	-	28	V
Output Saturation Voltage	V _{DS (SAT)}	l _{out} = 10mA, B > Bop	-	300	400	mV
Output Leakage Current	I _{off}	B < Brp	-	< 0.1	10	uA
Supply Current	I _{dd}	Output Open	-	2	4	mA

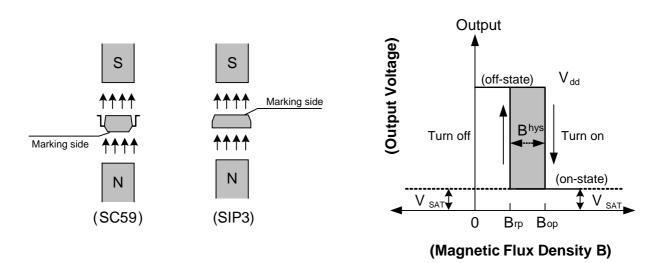
Note: 5. The output of IC will be switched after the supply voltage is over 4.2V, but the magnetic characteristics won't be normal until the supply is over 4.5V.



AH337

Magnetic Characteristics $(T_A = 25^{\circ}C, V_{dd} = 4.5V \text{ to } 28V)$

				(1mT :	= 10 Gauss)
Parameter	Symbol	Min.	Тур.	Max.	Unit
Operation Point	Вор	90	120	150	Gauss
Release Point	Brp	30	60	90	Gauss
Hysteresis	Bhys	-	60	-	Gauss



Performance Characteristics (SIP-3L)

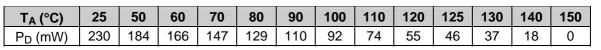
T _A (°C)	25	50	60	70	80	85	90	95	100
P _D (mW)	550	440	396	352	308	286	264	242	220
T _A (°C)	105	110	115	120	125	130	135	140	150
P _D (mW)	198	176	154	132	110	88	66	44	0

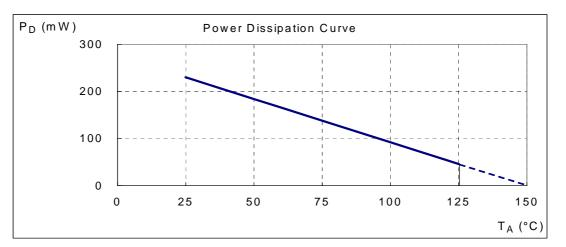




AH337

Performance Characteristics (SC59)





Marking Information

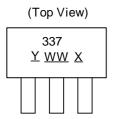
<u>Y</u> : Year: "1" = 2001

WW : Nth Week 01~52

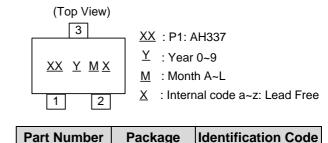
" 2 " = 2002

X : Internal code a~z: Lead Free

(1) SIP-3L



(2) SC59

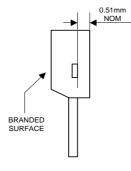


Part Number	Package	Identification Code
AH337	SC59	P1

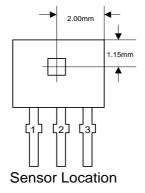


Package Information (unit: mm)

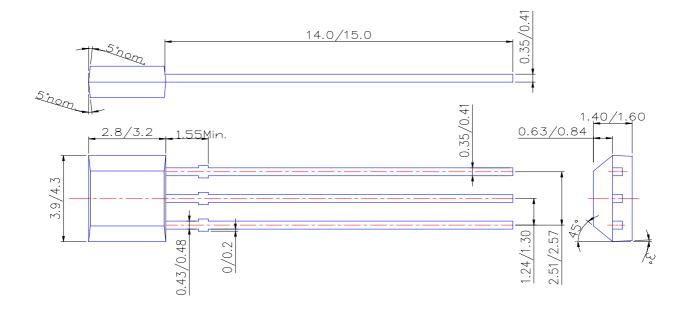
(1) Package Type: SIP-3L







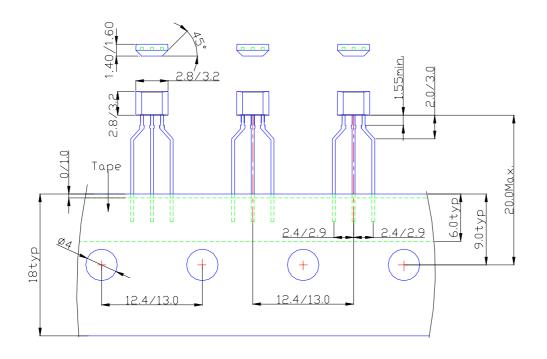
Package Dimension



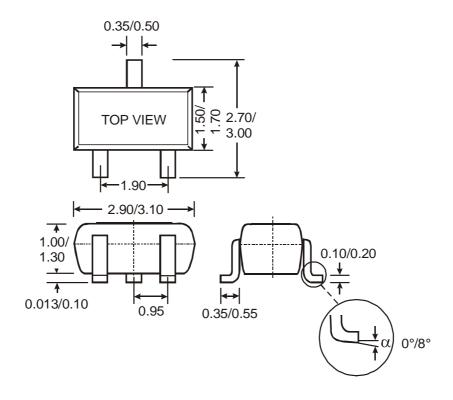


Package Information (Continued)

(2) Package Type: SIP-3L for Ammo Pack-only



(3) Package Type: SC59



IMPORTANT NOTICE

Diodes Incorporated and its subsidiaries reserve the right to make modifications, enhancements, improvements, corrections or other changes without further notice to any product herein. Diodes Incorporated does not assume any liability arising out of the application or use of any product described herein; neither does it convey any license under its patent rights, nor the rights of others. The user of products in such applications shall assume all risks of such use and will agree to hold Diodes Incorporated and all the companies whose products are represented on our website, harmless against all damages.

LIFE SUPPORT

Diodes Incorporated products are not authorized for use as critical components in life support devices or systems without the expressed written approval of the President of Diodes Incorporated.

ORP

ORA